



Bromley Trust Academy Midfield Campus Hayes Campus Blenheim Campus

Labour Market Information





Labour Market Information (LMI) is an important tool to help us identify which jobs are on the increase and where we identify jobs that will pay us the best wage!


The information below will provide you with details of the local picture in the London Borough of Bromley.

This information is based on the latest statistics and will be updated on an annual basis.

It is estimated that jobs in London will grow from 2016 at an annual average rate of 0.78 per cent a year, equivalent to 49,000 jobs, to reach 6.907 million in 2041.

Jobs in the professional, real estate, scientific and technical sector are expected to grow strongly, accounting for over a third of the total increase expected in London to 2041. Strong employment growth is also expected in the administrative and support services, accommodation and food services, information and communications sectors, education and health sectors. The six sectors account for nearly three fifths of the expected total London increase in jobs to 2041.

The annual growth rate in Bromley is almost identical with that for London as a whole at 0.77 per cent a year.

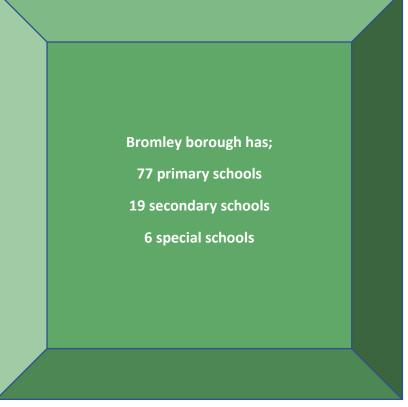


11.4% self-employment in Bromley (compared with UK 10.7%) Unemployment claimant rate (Nov 19)2% (compared with London 3%; UK 2.9%)

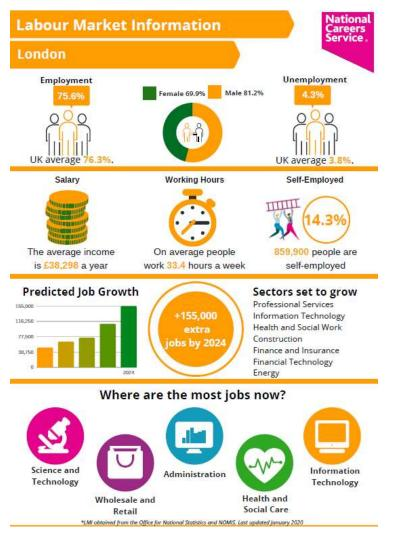


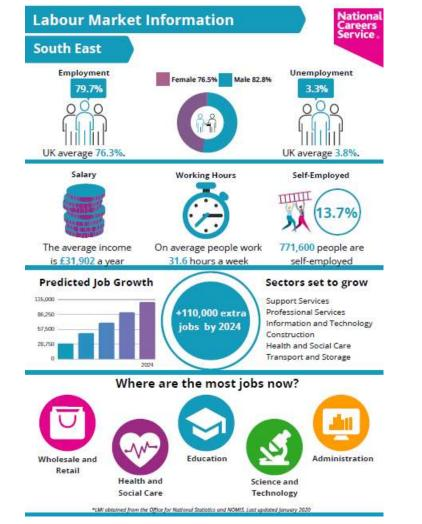


- Bromley's economy is comparable in scale to Oxford, Reading and Southampton
- Average earnings by residents in Bromley are £612pw (compared with London £736.50; UK £586.50)









LONDON SOUTH EAST ACADEMIES TRUST





Employee Jobs by Industry

Business Area	Number of jobs Bromley (2018)	Bromley %	London %	Great Britain %
Wholesale & Retail	17,000	15.9	12.0	15.2
Health & Social Care	17,000	15.39	0.3	13.2
Administration	12,000	11.2	10.9	9.1
Education	11,000	10.3	7.4	8.9
Science & Technology	8,000	7.5	13.7	8.7





Employment by Occupation

Business Area	Number of jobs Bromley (2018)	Bromley %	London %	Great Britain %
Managers, Directors & Senior Officials	20,200	12.7	13.0	11.1
Professional Occupations	40,400	25.2	26.3	21.0
Associate Professional & Technical	33,200	20.8	18.8	14.8
Administrative & Secretarial	19,400	12.1	9.0	9.8
Skilled Trade Occupations	9,900	6.2	7.0	10.0
Caring, Leisure & Other Service Occupations	13,200	8.3	7.0	9.0
Sales & Customer Service Occupations	8,100	5.0	5.6	7.3
Process Plant & Machine Operatives	5,900	3.7	4.6	6.3
Elementary Occupations	9,000	5.6	8.2	10.3





To find out more information about jobs in our local area, go to the Careers Coach on our website where you will find lots more information! Click <u>HERE</u> to take you straight to the website.

W	elcome to Career Co	bach
Discover course	s and in-demand careers and education base	d on your interests!
Take Career Assessment	Browse Careers	Browse Courses
Take a Career Assessment to learn about	Browse or search for careers and we will	Browse or search for the available courses
Take a Career Assessment to learn about yourself and Career Coach will give you		
Take Career Assessment Take a Career Assessment to learn about yourself and Career Coach will give you career suggestions based on your interests.	Browse or search for careers and we will give you relevant data on wages,	Browse or search for the available courses